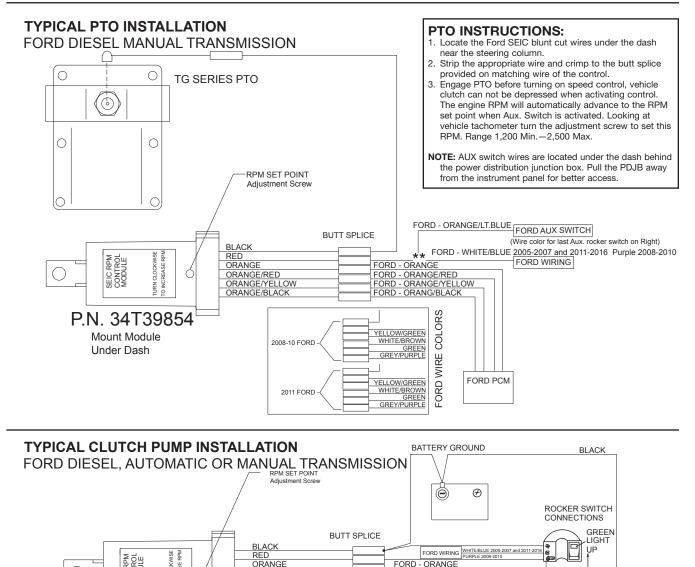


FORD DIESEL PRE-SET THROTTLE ADJUST 34TK4786

FOR USE WITH 2005-2016 FORD F-250-F-550 VEHICLES WITH FORD SEIC OPTION. CONNECTION TO FORD SUPPLIED WIRING HARNESS.



SEIC RPM CONTROL MODULE INCREASE CLOCK CLUTCH PUMP ORANGE/RED FORD - ORANGE/RED ROCKER SWITCH ORANGE/YELLOW FORD - ORANGE/YELLOW ORANGE/BLACK FORD - ORANGE/BLACK RED COLORS P.N. 34T39854 YELLOW/GREEN WHITE/BROWN GREEN GREY/PURPLE 2008-10 FORD Mount Module Under Dash FORD WIRE YELLOW/GREEN FORD PCM WHITE/BROWN GREEN GREY/PURPLE 2011 FORD ٩

CLUTCH PUMP INSTRUCTIONS:

- 1. Follow connections as listed above for Clutch Pump.
- 2. When the Clutch Pump is engaged the engine RPM will automatically advance to the RPM set point. Looking at vehicle tachometer turn the adjustment screw to set this RPM. Range 1,200 Min. 2,500 Max.

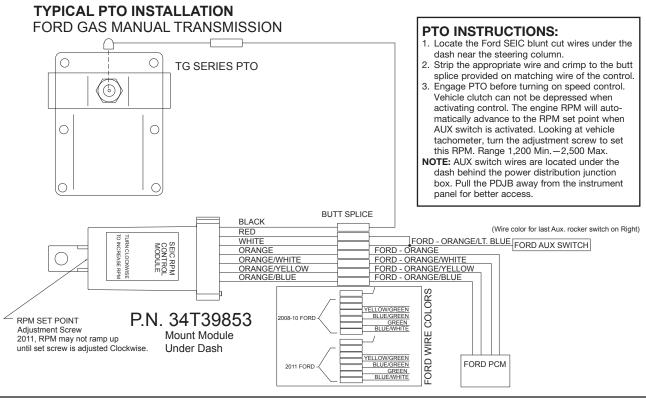
Notes:

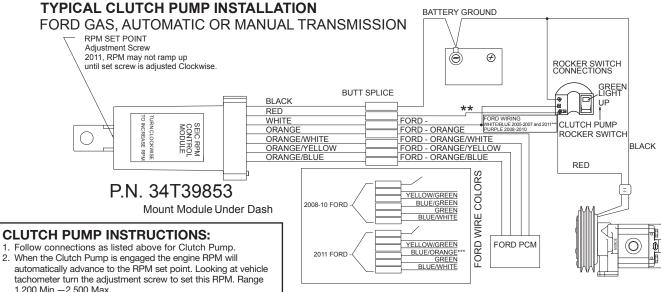
- ** Instead of connecting to the Ford WHITE/BLUE wire or the Clutch Pump rocker switch, the RED wire may be connected to the AUX dash switch located in the Ford dash. Activate PTO/Clutch pump then activate AUX switch to increase engine speed. AUX switch wires are located under the dash behind the power distribution junction box. Pull the PDJB away from the instrument panel for better access.
- *** Early Bird Ford 2011, the 12 V Ign Run wire is Yellow/Orange.



FORD GAS PRE-SET THROTTLE ADJUST 34TK4867

FOR USE WITH 2005-2016 FORD F-250-F-550 VEHICLES WITH FORD SEIC OPTION. CONNECTION TO FORD SUPPLIED WIRING HARNESS.





Notes:

- ** Instead of connecting to the Clutch Pump rocker switch, the RED wire may be connected to the AUX dash switch located in the Ford dash. Activate PTO/Clutch pump then activate AUX switch to increase engine speed. AUX switch wires are located under the dash behind the power distribution junction box. Pull the PDJB away from the instrument panel for better access.
- *** Early build Ford 2011, the 12 V Ign Run wire is Yellow/Orange and the Blue/Orange wire may be Blue/Grey (early Build only) and must be checked for continuity against the other Blue/Grey wire for "Park". See Ford Q-173-R2A. https://www.fleet.ford.com/truckbbas/



201 East Jackson Street, Muncie, Indiana 47305 800-367-7867 • Fax: 765-284-6991 • info@munciepower.com

Specifications are subject to change without notice. Visit www.munciepower.com for warranties and literature. All rights reserved. © Muncie Power Products, Inc. (2012)

A Member of the Interpump Group IN05-01 (Rev. 01-20)