
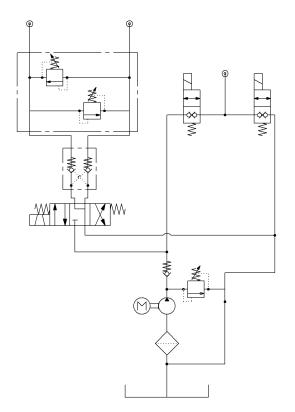


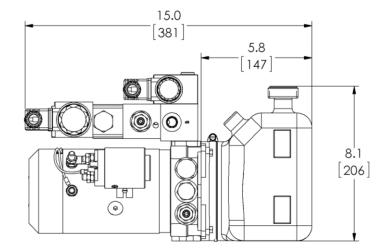
LP1A-2HPF06-100-C

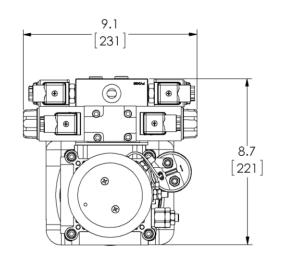
Basic Snow Plow Application

- 1.5 Qt. Poly Reservoir
- Pilot Operated Check Valves
- Cross-Over Relief Valves
- Plow Function Up/Down and Left/Right
- 4-Button Electrical Control
- 12V Motor with Relay
- 2cc Pump
- Horizontal Mounting









Available Options								
Power Pack	Motor	Function	Mounting Position	Reservoir Type	Reservoir Size	Pump	Assembly Code	Control
LP1	Α	2	Н	Р	F	06	100	С
	See Pg. 20 -22		See Pg. 3	See Pg. 14 -15	See Pg. 14 - 15	See Pg. 3		See Pgs. 25